


automaticinserts

intelligent fire



www.PLANIKAfires.com

automatic Fire Line Automatic 3 Automatic 3

FLA3 standard 1190 mm

Control your fire with mobile devices

Create an endless line of fire

FEATURES:

- BEV* Technology
- No smell / no ash / no smoke
- WiFi (controlled with mobile devices)
- Remote controllable
- Smart Home Systems compatible
- Advanced safety sensors
- Fast Start
- Automatic shutdown in case of errors
- Child Lock
- Sleep timer
- Advanced microprocessor
- LCD display
- Control panel
- Intuitive control
- 6 levels of flame height
- Easy installation
- Bespoke sizes
- Possibility of joining modules
- Custom finish option
- No additional installation
- No additional ventilation required
- No chimney required

- External wireless temperature sensor
- Electrical connection required
- For indoor use
- Eco-friendly
- Automatic fuel pump
- Certified



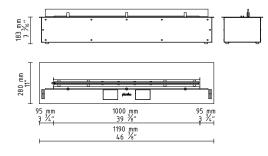












INSTALLATION:

Capacity: 8,0 L / [US] 2,11 gal / [UK] 1,76 gal

Burning time: 6 - 12 h

TECHNICAL DATA:

Heat output: 3,3 - 8,4 kW / 11398 - 28490 BTU

Net weight: 31,5 kg / 69,5 lbs Air circulation: min. 1/h

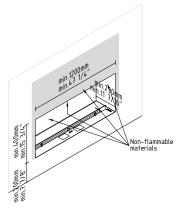
Minimum room size: please contact our Project Department for details

Power supply: 230 V / 115 V

Finish

TOP: brushed stainless steel / optional: RAL colours / optional: black powder coated steel, CASING: galvanized steel,

GLASS SHIELD: tempered glass



^{*} BEV Technology – A patented process resulting in the clean burning of bio-ethanol fuel vapours.

automatic Fire Line Automatic 3

FLA3

BESPOKE MODELS:

Planika ensures top service. To live up to our clients' requirements, we have provided the possibility to produce bespoke models, according to the client's expectations. Length of the bio fireplace is customizable.

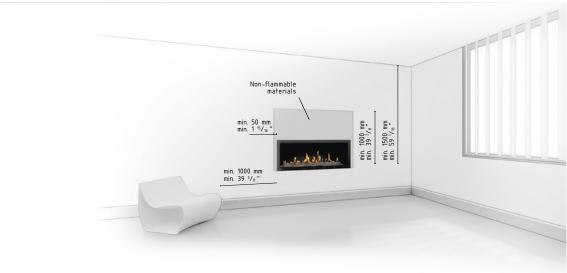
SEVERAL JOINT UNITS - UP TO UNLIMITED LENGTH:

If a longer line of fire is prefered, several units can be placed together and operated with a single remote control, giving the possibility to create an endless line of fire. Client can choose between the right, middle and left module.





INDOOR INSTALLATION REQUIREMENTS:





download PRODUCT INSTRUCTION